

MONOKrete

EXTERIOR CEMENT TEXTURED PAINTS

WALL FINISH PROFESSIONALS

TAIWAN - MALAYSIA . THAILAND



BRICK & STONE VENEER . TEXTURED PAINT . KASTPANEL . ECES . TEXTURE COATING . PEBBLE STONE COATING



suzuka.com.my

Photos of the products shown in this catalogue may vary in color due to lighting condition & printing. We suggest you examine actual product samples before ordering.

f suzuka.group | Hotline: +6012-258 7388

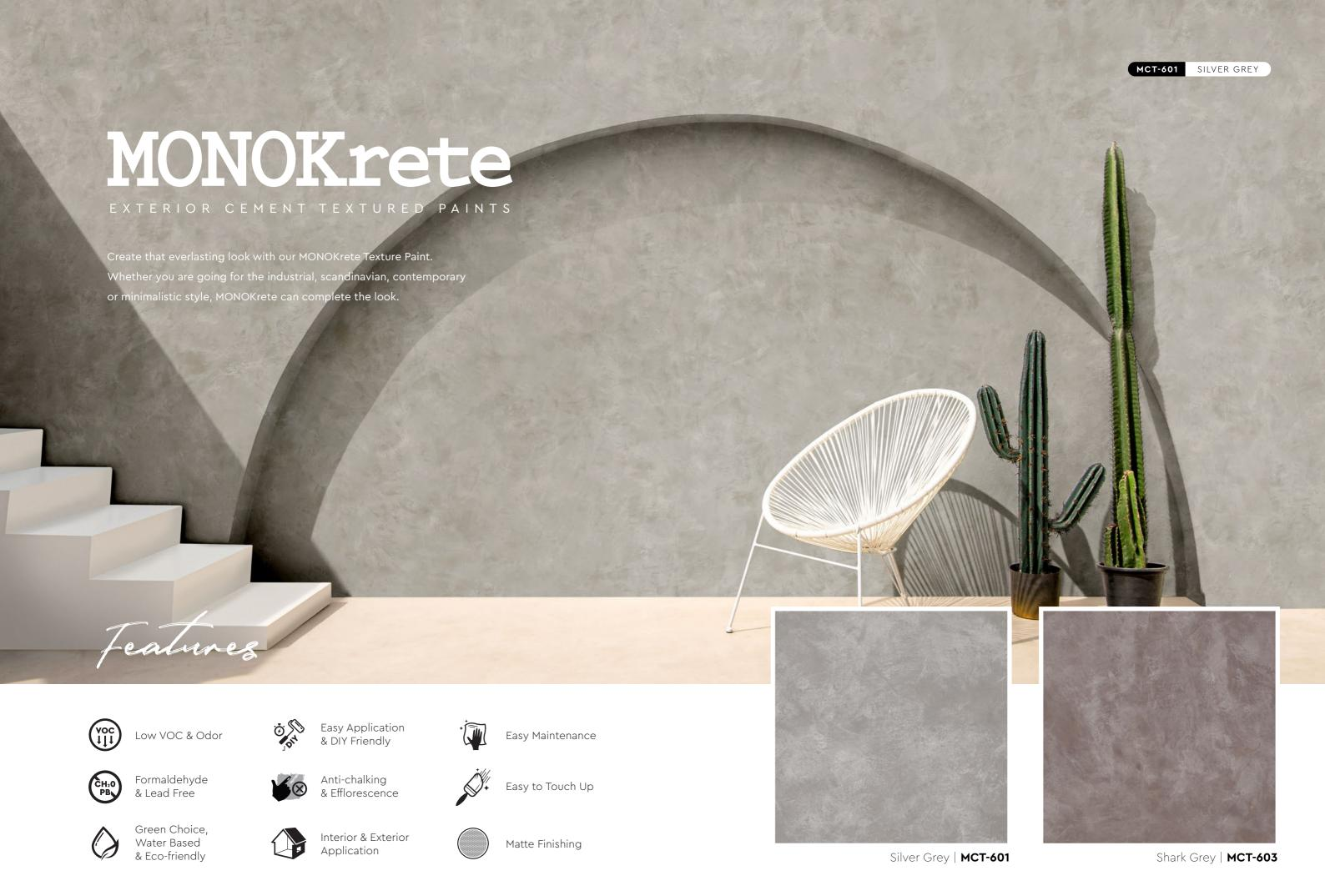






MONOKRETE-E2-2306
















Shadow Grey | MCT-608





MCT-641 CLOUDY GREY





Herbal Garden | MCT-654

APPLICATION TECHNIQUE





PRIMER

Roll 2 layers of primer on the entire surface. Allow 30 minutes to dry between the layers.

(The primer can be diluted with maximum 5% of clean water)

Tool: Roller



SANDING

Sand the entire surface in circular motion to ensure the surface is smooth.

Tool: 600 Grit Sand Paper



TEXTURE COAT

Scrape texture coat randomly to create pattern. Ensure the whole surface area is covered. Then apply second layer.

Tool: Stainless Steel Trowel



SANDING (OPTIONAL)

Sand the entire surface in circular motion to enhance the pattern.

(Tool: 600 Grit Sand Paper)



TOPCOAT

Apply MCT-Top 5 on entire surface. Use semi dry roller to absorb any excess material on the surface to prevent unevenness.

Tool: Roller



IMPORTANT: Color may vary on application technique & amount of material used.

Tools:







Sand Paper (600 Grit)

PACKING **DATA**

1L	Primer
1L	Texture Coat
0.8 L	Topcoat (MCT-Top 5)

