

nuhaus.org

Check out our contest!

Of nuhaus_brunei | Hotline: +673 730 6870 | 875 9880

* Photos of the products shown in the brochure are based on the scale of 1:12
* May vary in color due to lighting condition and printing.
We suggest you examine actual product samples before ordering.







STONE-E24-2311



SUZUKA®

homes and commercial buildings.

SUZUKA® Malaysia belongs to the SUZUKA® Group, which holds manufacturing companies in Taiwan, Malaysia, and Thailand. As one of South East Asia's leading manufacturers in decorative building materials, SUZUKA® Malaysia's expertise in wall finishes dates back to its origins in the town of Suzuka, Japan, after World War II. Specializing in a wide range of stone veneers, waterproofing materials, and textured coatings, we offer durable products that are suitable for decorating and protecting both the interiors and exteriors of your

Not only do our products cater to buildings of various aesthetics and designs, but they also exceed international quality and safety standards. Armed with protection against UV damage, water seepage, dust, dirt and stains, we lower potential maintenance costs in the future. In addition to being an ISO 9001 certified company, we also carry a selection of SIRIM QAS certified products and a range of environmentally-friendly products certified by Singapore Green Label and SIRIM Eco Label.

WALL FINISH PROFESSIONALS

Within the past decade, we've become an international supplier to number of regions, including Australia, Saudi Arabia, Thailand, Cambodia, Qatar, the United Arab Emirates, Bahrain, Indonesia, Singapore, and West Africa.

To experience why SUZUKA® products are trusted around the world, choose from our extensive range of coatings and artificial stone veneers.







KASTONE®

KASTONE® products range from classic brick styles to timeless stone designs. Our brick and veneer collections showcase a wide variety of colours, shapes, and textures, catering to any interior or exterior space.

KASTONE® veneers are authentic in appearance and feel, as each piece is uniquely crafted to mirror natural stones and bricks. Comprised only of premium raw materials, our veneers' lightweight and durable nature streamlines the installation process while minimizing costs and maintenance work















WS-3002



WS-3004

Arrange the colors/shades randomly and evenly (you may try laying the stones on the floor first).
 Arrange your stones the way you like it. Our stone veneers come in different styles and colours, and can also be customized to fit the size you want.



Please allow a +/- 5% tolerance for stone size and colour

DS-19 Coverage (Per Box) : **3.7 ~ 4.2 sqf** | Weight (Per Box) : **33 kg** | Pieces (Per Box) : **3 pcs**

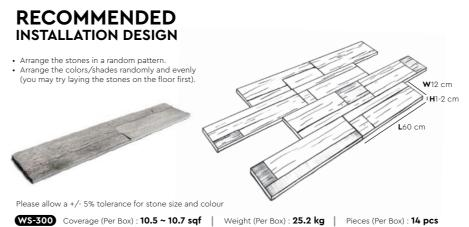
L48.5 cm



DS-191



DS-192





WS-3005

WS-3003













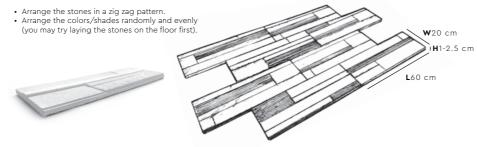




DS-402

RECOMMENDED INSTALLATION DESIGN

Arrange the stones in a zig zag pattern.
 Arrange the colors/shades randomly and evenly (you may try laying the stones on the floor first).



Please allow a +/- 5% tolerance for stone size and colour. Please allow a +/- 5% tolerance for stone size and colour DS-40 Coverage (Per Box) : 6.9 ~ 7.6 sqf | Weight (Per Box) : 23 kg | Pieces (Per Box) : 14 pcs KST-100 Coverage (Per Box) : 7.6 ~ 7.8 sqf | Weight (Per Box) : 22 kg | Pieces (Per Box) : 6 pcs



DS-403







DS-002

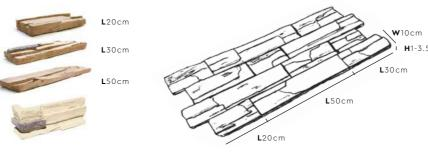




DS-004



- Arrange the stones in a zig zag pattern.
 Arrange the colors/shades randomly and evenly (you may try laying the stones on the floor first).



Please allow a +/- 5% tolerance for stone size and colour

DS-00 Coverage (Per Box) : 6.9 ~ 7.6 sqf | Weight (Per Box) : 23 kg | Pieces (Per Box) : 14 pcs







Arrange the stones in a zig zag pattern.
Arrange the colors/shades randomly and evenly (you may try laying the stones on the floor first).



DS-01 Coverage (Per Box) : 5.9 ~ 6.5 sqf | Weight (Per Box) : 21 kg | Pieces (Per Box) : 12 pcs



DS-011



DS-013

DS-015

DS-017








DS-018

DS-016










DS-303



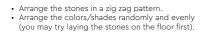




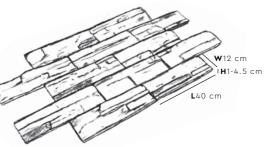


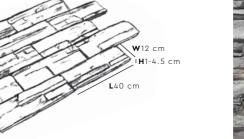


RECOMMENDED INSTALLATION DESIGN













DS-306

Please allow a +/- 5% tolerance for stone size and colour

DS-30 Coverage (Per Box) : 7.2 ~ 7.8 sqf | Weight (Per Box) : 27 kg | Pieces (Per Box) : 16 pcs

Please allow a +/- 5% tolerance for stone size and colour
The packing coverage and length for WS-100 & WS-200 are inclusive of 1.5cm groove lines

 WS-100
 Coverage (Per Box) : 4.8 sqf
 Weight (Per Box) : 17kg
 Pieces (Per Box) : 12 pcs

 WS-200
 Coverage (Per Box) : 4.6 sqf
 Weight (Per Box) : 17kg
 Pieces (Per Box) : 24 pcs











DS-802



DS-804









DS-807



DS-808



DS-809

- Arrange the colors/shades randomly and evenly (you may try laying the stones on the floor first).
 Arrange your stones the way you like it. Our stone veneers come in different styles and colours, and can also be customized to fit the size you want.





Please allow a +/- 5% tolerance for stone size and colour

DS-80 Coverage (Per Box) : 10.5 ~ 10.8 sqf | Weight (Per Box) : 32 kg | Pieces (Per Box) : 35 pcs

SIZES

A1 : 9.0 x 19.0 cm **A2**: 9.0 x 28.0 cm

A3: 9.0 x 48.0 cm

B1 : 7.0 x 19.0 cm **B2** : 7.0 x 28.0 cm

B2 : 7.0 x 48.0 cm

C1: 5.0 x 19.0 cm **C2**: 5.0 x 28.0 cm

C3 : 5.0 x 48.0 cm









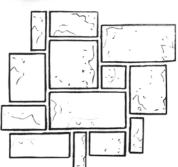






- · Arrange the colors/shades randomly and evenly (you may try laying the stones on the floor first).
- Arrange your stones the way you like it. Our stone veneers come in different styles and colours, and can also be customized to fit the size you want.





Please allow a +/- 5% tolerance for stone size and colour.

6.2 ~ 6.5 sqf | 23 kg

DS-073









DS-075

Please allow a +/- 5% tolerance for stone size and colour.
The packing coverage and length for DS-06XX & DS-17X are inclusive of 1cm groove lines



DS-06 Coverage (Per Box) : 6.3 ~ 6.7 sqf | Weight (Per Box) : 27 kg | Pieces (Per Box) : 21 ~ 24 pcs

DS-17 Coverage (Per Box) : 5.9 ~ 6.3 sqf | Weight (Per Box) : 22 kg | Pieces (Per Box) : 24 ~ 27 pcs

RECOMMENDED INSTALLATION DESIGN

- Arrange the colors/shades randomly and evenly (you may try laying the stones on the floor first).
 Arrange your stones the way you like it. Our stone
- veneers come in different styles and colours, and can also be customized to fit the size you want.











DS-171



- Arrange the colors/shades randomly and evenly (you may try laying the stones on the floor first).
 Arrange your stones the way you like it. Our stone
- veneers come in different styles and colours, and can also be customized to fit the size you want.








Please allow a +/- 5% tolerance for stone size and colour. The packing coverage and length for DS-07XX are inclusive of 1cm groove lines

DS-07 Coverage (Per Box) : **5.9 ~ 6.3 sqf** | Weight (Per Box) : **21 kg** | Pieces (Per Box) : **12 ~ 14 pcs**







DS-044





DS-047

- Arrange the colors/shades randomly and evenly
- (you may try laying the stones on the floor first).

 Arrange your stones the way you like it. Our stone veneers come in different styles and colours, and









Please allow a +/- 5% tolerance for stone size and colour DS-04 Coverage (Per Box) : 7.0 ~ 7.4 sqf | Weight (Per Box) : 22 kg | Pieces (Per Box) : 17 ~ 21 pcs

SIZES

A: 4.7 x 4.7 cm **M**: 24.5 x 29.0 cm **B**: 4.7 x 9.8 cm **N**: 19.5 x 29.0 cm **C**: 4.7 x 14.5 cm **O**: 19.5 x 19.5 cm **D**: 9.8 x 9.8 cm **P**: 25.0 x 34.5 cm **Q**: 20.0 x 15.0 cm **E**: 9.8 x 14.5 cm **R** : 20.0 x 35.0 cm **F**: 9.8 x 19.5 cm **G**: 9.8 x 29. cm **S**: 15.0 x 15.0 cm T : 20.0 x 25.0 cm H: 14.5 x 19.5 cm **U**: 24.0 x 10.0 cm I : 14.5 x 24.5 cm J : 14.5 x 29.5 cm **V**: 24.0 x 24.0 cm **W**: 29.0 x 40.0 cm **K**: 29.0 x 40.0 cm **L** : 29.0 x 29.0 cm

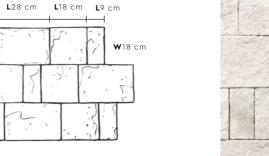


- Arrange the colors/shades randomly and evenly (you
- may try laying the stones on the floor first).

 Arrange your stones the way you like it. Our stone veneers come in different styles and colours, and can also be customized to fit the size you want.











Please allow a +/- 5% tolerance for stone size and colour.

DS-031

DS-034








DS-024

- Arrange the colors/shades randomly and evenly (you may try laying the stones on the floor first).
 Arrange your stones the way you like it. Our stone veneers come in different styles and colours, and can also be customized to fit the size you want.



Please allow a +/- 5% tolerance for stone size and colour.

DS-021 Coverage (Per Box) : 6.2 ~ 6.5 sqf | Weight (Per Box) : 22 kg | Pieces (Per Box) : 17 ~ 21 pcs |
DS-024 Coverage (Per Box) : 5.8 ~ 6.2 sqf | Weight (Per Box) : 26 kg | Pieces (Per Box) : 20 ~ 24 pcs







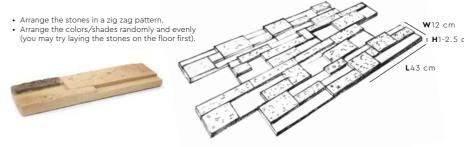
DS-605





DS-608

RECOMMENDED INSTALLATION DESIGN



Please allow a +/- 5% tolerance for stone size and colour

DS-60 Coverage (Per Box) : 6.1 ~ 6.5 sqf | Weight (Per Box) : 24 kg | Pieces (Per Box) : 12 pcs

DS-601













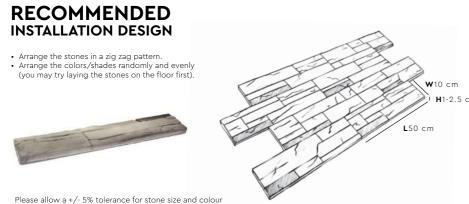








PS-2005







DS-117

RECOMMENDED INSTALLATION DESIGN Arrange the stones in a zig zag pattern.
 Arrange the colors/shades randomly and evenly (you may try laying the stones on the floor first). Please allow a +/- 5% tolerance for stone size and colour. PS-200 Coverage (Per Box): 9.4 ~ 9.8 sqf | Weight (Per Box): 34 kg | Pieces (Per Box): 12 pcs



PS-2004

PS-2006

DS-11 Coverage (Per Box) : 10.5 ~ 10.8 sqf | Weight (Per Box) : 29 kg | Pieces (Per Box) : 20 pcs











· Arrange the colors/shades randomly and evenly

(you may try laying the stones on the floor first).

· Arrange your stones the way you like it. Our stone

can also be customized to fit the size you want.

veneers come in different styles and colours, and

DS-081

RECOMMENDED INSTALLATION DESIGN

- · Arrange the colors/shades randomly and evenly (you may try laying the stones on the floor first).
- · Arrange your stones the way you like it. Our stone veneers come in different styles and colours, and can also be customized to fit the size you want.







SIZES

A: 8.50 x 8.50cm

B: 8.50 x 18.0cm

C: 8.50 x 28.0cm **D**: 8.50 x 38.0cm E: 28.0 x 28.0cm F: 28.0 x 18.5cm

G:38.0 x 18.5cm

H:38.0 x 28.0cm

I : 18.5 x 18.5cm





Please allow a +/- 5% tolerance for stone size and colour.

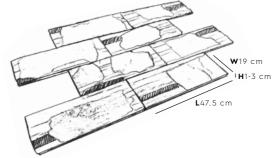
6.2 ~ 6.6 sqf

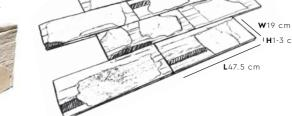
RECOMMENDED INSTALLATION DESIGN

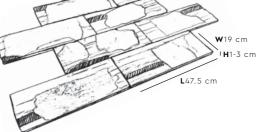
- · Arrange the stones in a zig zag pattern. Arrange the colors/shades randomly and evenly (you may try laying the stones on the floor first).

Please allow a +/- 5% tolerance for stone size and colour

DS-70 Coverage (Per Box) : **10.2 ~ 11.0 sqf** | Weight (Per Box) : **35 kg** | Pieces (Per Box) : **12 pcs**



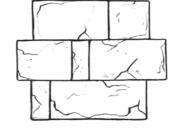




DS-703

DS-702





Please allow a +/- 5% tolerance for stone size and colour.

DS-05 Coverage 7.3 ~ 7.7 sqf 23 kg

DS-091

RECOMMENDED INSTALLATION DESIGN

- · Arrange the colors/shades randomly and evenly (you may try laying the stones on the floor first).

 • Arrange your stones the way you like it. Our stone
- veneers come in different styles and colours, and can also be customized to fit the size you want.







Please allow a +/- 5% tolerance for stone size and colour.
The packing coverage and length for DS-09XX are inclusive of 1cm groove lines

DS-09 Coverage (Per Box) : **5.9 ~ 6.2 sqf** | Weight (Per Box) : **27 kg** | Pieces (Per Box) : **10 ~ 15 pcs**

Corner Pieces & Accessories





AS-5201 (L) (44cm x 12cm x 5.5cm)



AS-5201 (M) (44cm x 12cm x 5.5cm)



AS-5201 (R) (44cm x 12cm x 5.5cm)

Recommended Products

KASTONE° Topcoat Stone Care

Topcoat for stone & other masonry surfaces for extra protection and durability.



High Gloss Finish:

An acrylic solvent-based topcoat allowing colour-enhancement and a glossy finish.

Natural Finish:

An environmentally-friendly water-based topcoat that maintains the original color.

Coverage & Packing:

High Gloss			Natural				
1L	4L	18L	1L	5L	18L		
75 ~ 108sqf	301 ~ 431sqf	1,356 ~ 1,938sqf	75 ~ 108sqf	377 ~ 538sqf	1,356 ~ 1,938sqf		

Suitable for:

- SUZUKA® KASTONE® & Trowel Stone
- Concrete Imprint

- Pebble Wash
- Bricks
- Natural Stone
- Stone / Brick Veneer

Features









\{\} Anti-cracking





KASTONE® FOR AN OPTIMAL EFFECT [*CG2] ENHANCED FORMULA





GM-01

KASTONE® Grouting is a coloured, cementitious and sand-based grouting that is used to fill and support the joints between stones and bricks during installation. Formulated with coarse silica sand, synthetic resin, colour pigments, and water retentive additives, this durable material is applicable on any dry surface with widths between 4-15 mm.

GM-12

Coverage:

GM-16

GM-11

Model Code	Coverage (sqf/kg)	Depth (mm)	Width (mm)
DS-02	1.5 ~ 1.7 sqf/kg	0.6 ~ 0.8 cm	Random
DS-06/07	1.4 ~ 1.6 sqf/kg	0.6 ~ 0.8 cm	Random
DS-08	1.5 ~ 1.7 sqf/kg	0.9 ~ 1.1 cm	Random
DS-09/20	1.8 ~ 2.0 sqf/kg	0.8 ~ 1.0 cm	1 cm

Packing Size:	Weight	Packing
	3.5 kg / pack	4 packs / box
	1.0 kg / pack	14 packs / box

Features



uitable for both nteriors & exteriors

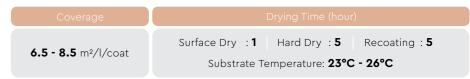




ompressible & expandable

"Make your wall finishes last longer! " SUZUKA® SEALER SUZUKA SEALER WALL SEALER PRO Superior primer for concrete, skimmed or masonry surfaces. Packing Size: 1L 5L 20L WALL SEALER

This sealer that has good substrate penetration abilities to increase adhesion of product to prevent chalking or peeling off. It has excellent alkaline resistance properties that can prevent efflorescence. It is an ideal base coat for any SUZUKA® or any wall finish products.



Features:

Excellent alkaline resistance to prevent efflorescence.

Nozzle

- Good for new walls and repainting.
- Prevents skim coat from chalking & peeling off.
- Extremely good penetration.
- Excellent adhesion. • Exterior and interior use.
- · Applicable with brush, roller or spray gun.

Suitable for: Masonry wall Brickwork

- Plaster
- Skimmed Coat
- Asbestos free substrate

1.8 - 2.0 mm

Spray Angle Degree 65° - 80°

Pressure **210** psi/150kg/cm²

23

^{*} Not recommended for pre-sealed surfaces or non-porous surfaces, such as ceramic tile, marble, granite, porcelain and terrazzo.



KASTONE[®] Installation




Step 1 - Wall Surface Preparation

- Hack uniformly across the wall (using a small axe, drill, or hammer) to create a rough and pitted texture on the surface.
- b) Clean the surface to ensure it is free from dirt and dust.



Apply a generous layer of mortar across the wall using the

notched edge of a trowel, creating a "combed" surface pattern.



Step 3 - Stone Application

• Complete this step starting from the bottom of the wall & moving upwards: Apply a thick layer of mortar onto the back side of a stone. Press the stone firmly onto the mortared wall surface, holding for a few seconds. Repeat this until the section is completed with stones. Use spacers if necessary to ensure a level arrangement.

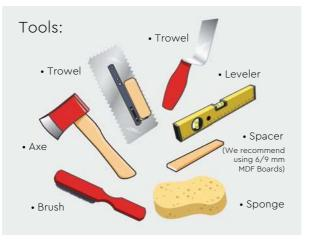


Once the stones are firmly affixed, clean the surface with a dry brush to clear the stones of any dust



Step 5 - Topcoat Application (Optional)

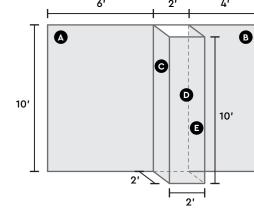
It is recommended to apply a topcoat layer of either SUZUKA® High Gloss or SUZUKA® Natural Stone Care. This helps enhance the protection of SUZUKA® Stone Veneer against dirt, oil, grease, water stains, fungus, mold and weather conditions.



KASTONE® Packing Data

FLAT BRICK				CORNER BRICK)		
MODEL	DIMENSION (cm)	COVERAGE PER BOX (sqf)	WEIGHT PER BOX (kg)	PIECES PER BOX	DIMENSION (cm)	COVERAGE PER BOX (f)	WEIGHT PER BOX (kg)	PIECES PER BOX	BOXES/PALLET (Flat/Corner)	M³/PALLET (Flat/Corner)
DS-19 Series	W28.5 x L48.5 x H7	3.7 ~ 4.2	33	3	-	-	-	-	30 / –	1.28 / –
DS-17 Series	Random	5.9 ~ 6.3	22	24 ~ 27	-	-	-	-	24 / –	1.00 / –
KST-100 Series	W20 x L60	7.6 ~ 7.8	22	6	-	-	-	-	48 / –	1.14/-
PS-200 Series	W15 x L50	9.4 ~ 9.8	34	12	-	-	-	-	24 / –	1.34 / –
DS-11 Series	W10 x L50	10.5 ~ 10.8	29	20	-	-	-	-	32 / –	0.9 / –
DS-00 Series	W10 x L20, 30, 50	6.9 ~ 7.6	23	14	W10 x S6 x L15, 25	5.1 ~ 5.3	20	16	32 / 32	1.12 / 1.12
DS-01 Series	W10 x L20, 30, 50	5.9 ~ 6.5	21	12	W10 x S6 x L15, 25	5.1 ~ 5.3	20	16	32 / 32	1.12 / 1.12
DS-40 Series	W10 x L20, 30, 50	6.9 ~ 7.6	23	14	W10 x S6 x L15, 25	5.1 ~ 5.3	20	16	32 / 32	1.12 / 1.12
DS-02 Series	Random	6.2 ~ 6.5	22	17 ~ 21	Random	5.1 ~ 5.3	27	16 ~ 18	24 / 20	1.10 / 1.10
DS-024, 025	Random	5.8 ~ 6.2	26	20 ~ 24	Random	4.8 ~ 5.1	31	16 ~ 18	20 / 20	1.28 / 1.28
DS-30 Series	W12 x L40	7.2 ~ 7.8	27	16	W12 x S10 x L20	6.1 ~ 6.3	26	16	24 / 24	1.28 / 1.28
DS-70 Series	W19 x L47.5	10.2 ~ 11.0	35	12	W19 x S6 x L16	8.3 ~ 8.7	33	14	24 / 24	1.15 / 1.15
DS-03 Series	W18 x L9, 18, 28	6.8 ~ 7.2	26	19 ~23	W18 x S6 x L16, 25	4.9 ~ 5.1	18	8	32 / 32	1.12 / 1.12
DS-04 Series	Random	7.0 ~ 7.4	22	17 ~ 21	Random	5.9 ~ 6.1	21	8	24 / 24	1.12 / 1.12
DS-05 Series	W19 x L10, 20, 30, 40, 50	7.3 ~ 7.7	23	14 ~ 18	-	-	-	-	32 / -	1.12/-
DS-06 Series	Random	6.3 ~ 6.7	27	21 ~ 24	Random	5.1 ~ 5.3	24	12 ~ 16	20 / 20	1.12 / 1.28
DS-07 Series	Random	5.9 ~ 6.3	21	12 ~ 14	Random	5.9 ~ 6.1	21	7 ~ 8	24 / 20	1.10 / 1.28
DS-08 Series	Random	6.2 ~ 6.6	26	20 ~ 24	Random	4.9 ~ 5.1	26	15	24 / 20	1.11 / 1.28
DS-09 Series	Random	5.9 ~ 6.2	27	10 ~ 15	Random	5.1 ~ 5.3	23	12	24 / 20	1.11 / 1.28
DS-20 Series	Random	6.2 ~ 6.5	23	6 ~ 9	-	-	-	-	32 / –	1.10/-
DS-80 Series	Random	10.5 ~ 10.8	32	35	Random	7.5 ~ 7.8	26	40	24 / 24	1.34 / 1.34
DS-60 Series	W12 x L43	6.1 ~ 6.5	24	12	-	-	-	-	48 / –	1.25 / –
WS-100 Series	W19 x L19	4.8	17	12	-	-	-	-	48 / –	1.05 / –
WS-200 Series	W9.5 x L19	4.6	17	24	-	-	-	-	48 / –	1.05 / –
WS-300 Series	W12 x L60	10.5 ~ 10.7	25.2	14	-	-	-	-	36 / –	1.10 / –
AS-520 Series	W12 x L44	4.3 ~ 4.5	3.5/pc	12	-	-	-	-	-/-	-/-

Calculation of Wall Coverage:



Surface Dimension:

A = $10' \times 6' = 60 \text{ sqf}$ C = $10' \times 2' = 20 \text{ sqf}$ B = $10' \times 4' = 40 \text{ sqf}$ D = $10' \times 2' = 20 \text{ sqf}$ E = $10' \times 2' = 20 \text{ sqf}$

Total = 160 sq

Example for DS-04 Series:

Flat = $160 \operatorname{sqf} - 2(10')$ (height of corners) = $140 \operatorname{sqf} / 7.4'$ (coverage per box)

19 boxes

(estimate total box)

Corner = 2(10') / 6.1 (coverage per box)

(estimate total box)



^{*}Please allow a +/- 5% tolerance for stone size and colour. *May vary in colour due to lighting conditions and printing. We suggest you examine product samples before ordering.